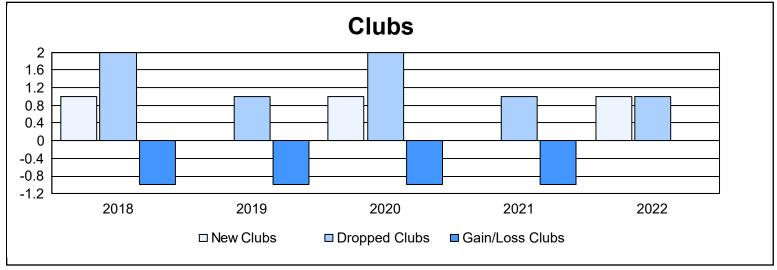
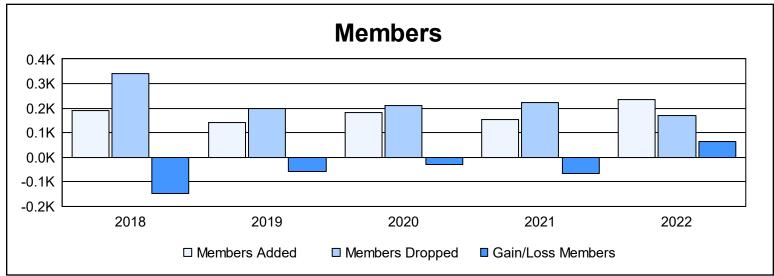
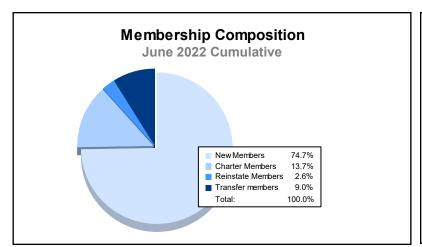
District 4 C5

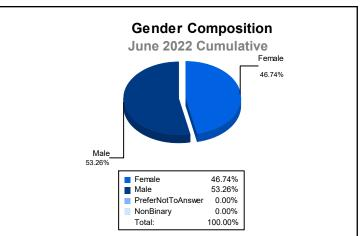
As of June 2022 Cumulative

Year	New Clubs	Dropped Clubs	Gain/ Loss Clubs	New Members	Charter Members	Reinstate Members	Transfer Members	Total Member Added	Total Members Dropped	Gain/ Loss Members
2017-2018	1	2	-1	123	43	17	9	192	340	-148
2018-2019	0	1	-1	110	0	21	9	140	197	-57
2019-2020	1	2	-1	115	36	18	13	182	212	-30
2020-2021	0	1	-1	114	6	12	22	154	221	-67
2021-2022	1	1	0	174	32	6	21	233	170	63
Average	1	1	-1	127	23	15	15	180	228	-48









MBR0065 Page 2 of 2 10/11/2022 7:46:26AM